



Reach max speed fast with a ProTap controller in Bay/Bass-B mode.

When you order a ProTap controller in B Mode you no longer need to look at the gauge or the back of the boat to adjust your Jackplate or engine trim to your favorite position. Let ProTap memorize it for you. Hold the ProTrim switch up or down for 1 second to recall the pre-memorized positions.

Fine tune engine height and trim by quickly tapping on the ProTrim switch. Jackplate or trim will move in set increments.

Get up to your boat max speed before the competition does!

Fast shallow water reaction time with a ProTap controller in Flats-F mode.

Improve your shallow water reaction time with controller in F-Mode. Double tap ProTrim switch up or down to quickly move the Jackplate all the way up or down. Single tap up or down will move the Jackplate in 2" increments. Hold the ProTrim switch up or down for regular Jackplate movement.

You don't need to hold the switch when running into shallow water, the controller will move the Jackplate for you while you focus on steering your boat.

Engine tilt protection

In any mode, with trim sender connected directly or via NMEA 2000 network, ProTap will detect when you are moving engine to tilt range and move the Jackplate up to a predetermined safe position.

You no longer have to worry about accidentally damaging steering, transom or the engine.



pre-setup

Dual engine support

ProTap controller will synchronize 2 Jackplates to each other in any mode.

You no longer need to synchronize your engine position manually.





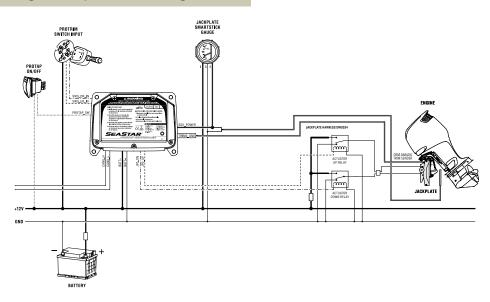
Pro Trim Control

PT1000-1P

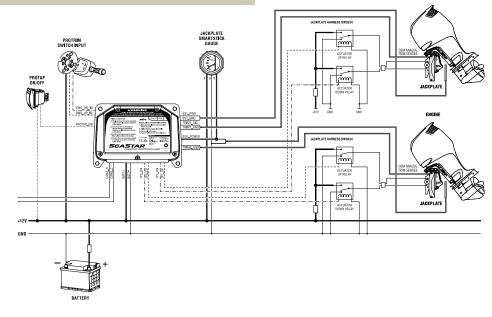
and there are no cords to tangle around the steering wheel, a big plus for boats with hydraulic steering!



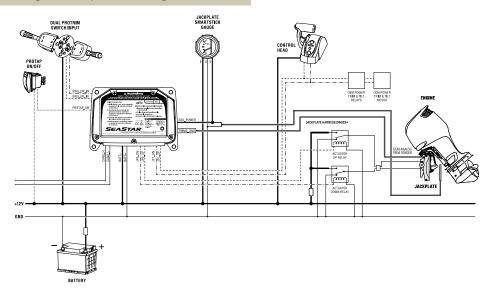
Single Jackplate and Gauge



Twin Jackplate and Gauge



Single Jackplate, Gauge and Trim













from the masters in steering control

Ordering information

CONTROLLER PART NUMBER

JC4010

JC4020

SOFTWARE MODE

B Mode-Bay/Bass Boat

F Mode-Flats Boat





