Venice

The Venice Wall Appliqué is outfitted with an attractive low-profile half-shade permitting secure close-to-wall placement; an often desirable feature of light fixtures on board marine craft. Its construction is of cast polished stainless steel guaranteeing years of service in the marine environment. Its warm white omni-directional LED bulb replicates the color, intensity, and hue of a traditional incandescent bulb without the IR or UV heat, while consuming just 15% of the power! The Venice comes standard with a built in on/off switch for convenient control at the fixture.

An excellent choice for:

- Wall Lights
- Staterooms
- Main Salons
- Living Spaces



Venice LED

Features

- Compact low profile design
- Maintenance-free stainless steel construction
- Off-white half shade
- Constant current driver topology
- High output warm white SMD LED bulb
- On/off switch

Benefits


- Substantial power savings
- No UV or radiated heat
- No bulb changes

Venice

Advanced LED Solutions

Imtra is at the forefront in the development of LED products for today's marine market. We are proud to offer a family of first-in-class high flux LED lights that combine proprietary drive electronics with advanced optics and efficient thermal management techniques. Imtra PowerLEDs let builders and boat owners enjoy all the advantages of the latest LED technology, backed by Imtra's expertise and support. To see our full line of LED products, visit www.imtra.com.

www.imtra.com



Product Details

Visual

Finish Options



Stainless Steel IP20



Color Options



Warm White

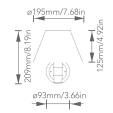
Mechanical

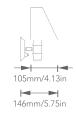
Housing Material Stainless Steel

Mounting Method Screw-Mount



Dimensions





Electrical

Power Consumption	3.6W
Voltage	8-30VDC
Protections	Overvoltage Protection Reverse Polarity Current Regulated Output

Certifications











© 2009 Imtra Corporation. All rights reserved. Specifications are subject to change without notice.